TUBULAR MOTOR BUILT-IN RECEIVER WITH ELECTRONIC LIMIT SETTING



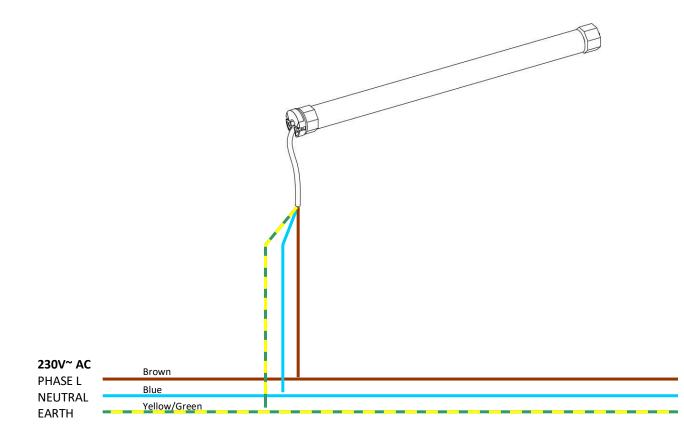
TECHNICAL SPECIFICATIONS:

Part no:	3416600112	3416600116	3416600117
Torque:	6 Nm	13 Nm	6 Nm
Speed:	28 RPM	14 RPM	20 RPM
Voltage:	230V~ AC – 50Hz	230V~ AC – 50Hz	230V~ AC – 50Hz
Power/Wattage:	121 Watt	121 Watt	133 Watt
IP Rating:	IP44	IP44	IP44
Max. running time:	4 minutes	4 minutes	4 minutes

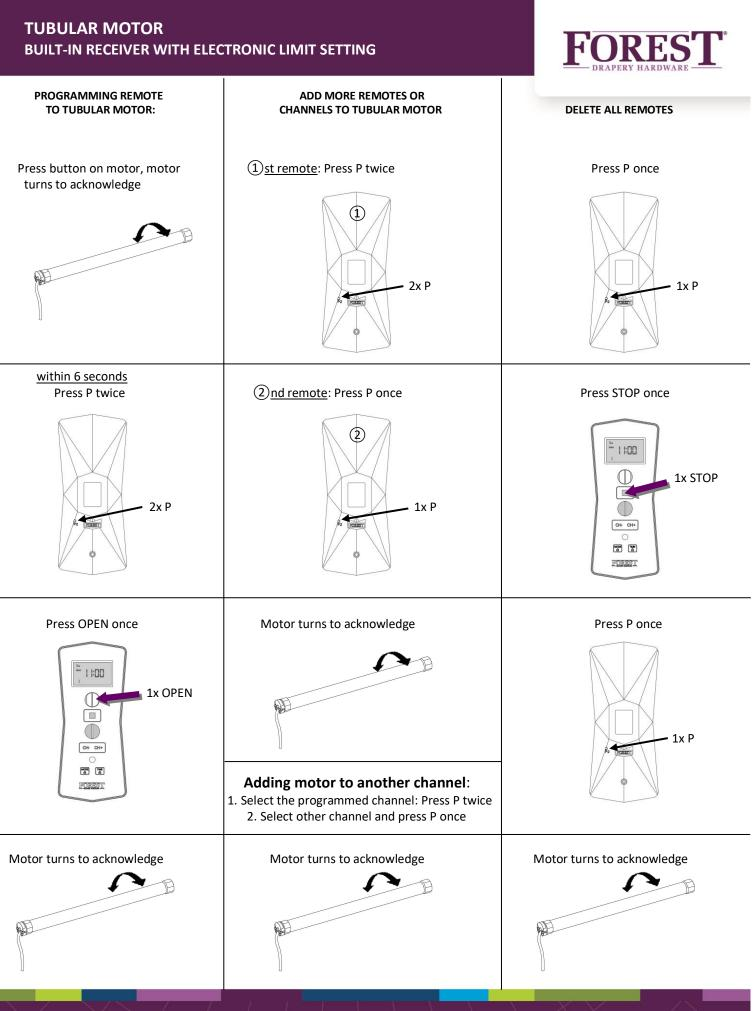
IMPORTANT

٠

- 230V~ AC Connection uses BROWN (phase), BLUE (neutral) and GREEN/YELLOW (earth).
- The black and red wire can be used to connect an optional obstruction sensor.
- \circ $\,$ Do not connect the red and black wires together or to the 230V^ power lines.



THE WORLD BEHIND YOUR CURTAINS



THE WORLD BEHIND YOUR CURTAINS

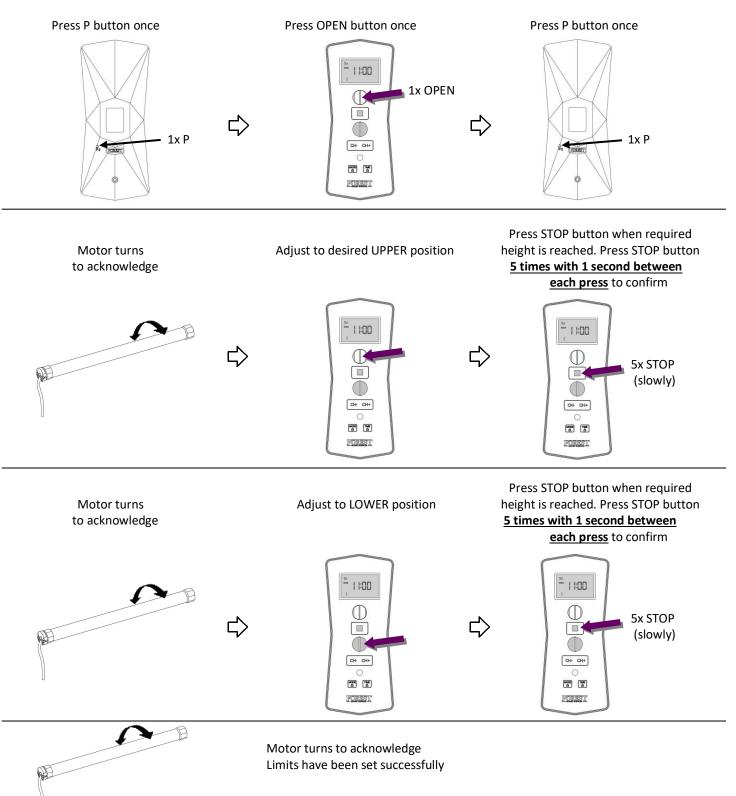
TUBULAR MOTOR BUILT-IN RECEIVER WITH ELECTRONIC LIMIT SETTING



ADJUSTING UPPER AND LOWER END LIMITS:



When multiple motors are programmed to one channel, end limits of all motors will be adjusted
During programming, keep the remote within 2 meter (6,5 ft) from the motor

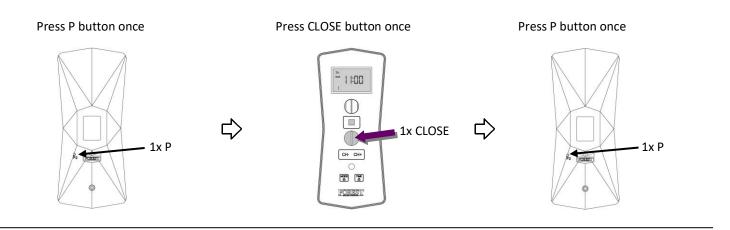


THE WORLD BEHIND YOUR CURTAINS

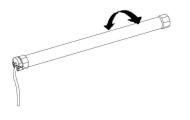


ERASING UPPER AND LOWER END LIMITS:

MPORTANT: When erasing end limits, the limits of all motors programmed to selected channel will be cancelled



Motor turns to acknowledge



CHANGE DIRECTION OF ROTATION:

Press and hold the green button on the motor for 7 seconds. Motor turns to acknowledge.

V2.0 150524

THE WORLD BEHIND YOUR CURTAINS